





C€







Model Number

OBR12M-R100-2EP-IO-V31-L

Laser retroreflective sensor with 4-pin, M8 x 1 connector

Features

- Miniature design with versatile mounting options
- DuraBeam Laser Sensors durable and employable like an LED
- Extended temperature range -40°C ... 60°C
- High degree of protection IP69K
- IO-link interface for service and process data

Product information

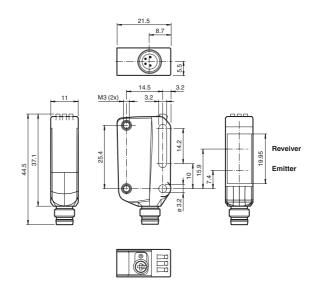
The R100 series miniature optical sensors are the first devices of their kind to offer an end-to-end solution in a small single standard design — from thru-beam sensor through to a distance measurement device. As a result of this design, the sensors are able to perform practically all standard automation tasks.

The entire series enables sensors to communicate via IO-Link.

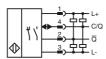
The DuraBeam laser sensors are durable and can be used in the same way as a standard sensor.

The use of Multi Pixel Technology gives the standard sensors a high level of flexibility and enables them to adapt more effectively to their operating environment.

Dimensions



Electrical connection



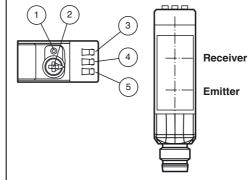
Pinout

Wire colors in accordance with EN 60947-5-2

² 1 3

BN (brown WH (white) BU (blue) BK (black)

Indicators/operating means



- 1 Light-on/Dark-on changeover switch
- 2 Sensitivity adjuster
- 3 Operating indicator / dark on
- 4 Signal indicator
- 5 Operating indicator / light on

www.pepperl-fuchs.com

Technical data

General specifications	
------------------------	--

Effective detection range 0 ... 12 m 0.2 ... 12 m Reflector distance Threshold detection range 15 m H50 reflector Reference target Light source laser diode

Light type modulated visible red light

Polarization filter

Laser nominal ratings

Note LASER LIGHT, DO NOT STARE INTO BEAM

Laser class Wave length

Beam divergence > 5 mrad d63 < 2 mm in the range 250 ... 750 mm

Pulse length 1.6 µs Repetition rate max 17 6 kHz max. pulse energy 9.6 nJ

Diameter of the light spot approx. 30 mm at a distance of 12 m

Angle of divergence approx. 0.3° Ambient light limit EN 60947-5-2

Functional safety related parameters

672 a $MTTF_d$ Mission Time (T_M) Diagnostic Coverage (DC) 0 %

Indicators/operating means

Operation indicator LED green:

constantly on - power on flashing (4Hz) - short circuit

flashing with short break (1 Hz) - IO-Link mode

Function indicator Yellow LED

Permanently lit—light path clear Permanently off-object detected

Flashing (4 Hz)—operating reserve not reached

Control elements Light-on/dark-on changeover switch

Control elements sensitivity adjustment

Parameterization indicator IO link communication: green LED goes out briefly (1 Hz)

Electrical specifications

Operating voltage U_{B} 10 ... 30 V DC Ripple max 10 %

No-load supply current I₀ < 20 mA at 24 V supply voltage

Protection class

Interface

Interface type IO-Link (via C/Q = pin 4) Transfer rate COM 2 (38.4 kBaud)

1.1 **IO-Link Revision** 2.3 ms Min. cycle time

Process data witdh Process data input 2 Bit Process data output 2 Bit

SIO mode support

0x110202 (1114626) Device ID

Compatible master port type

Output

Switching type The switching type of the sensor is adjustable. The default set-

tina is:

C/Q - Pin4: NPN normally open / dark-on, PNP normally closed / light-on, IO-Link

/Q - Pin2: NPN normally closed / light-on, PNP normally open /

Signal output 2 push-pull (4 in 1)outputs, short-circuit protected, reverse pola-

rity protected, overvoltage protected

Switching voltage max. 30 V DC max. 100 mA, resistive load Switching current

> DC-12 and DC-13 ≤ 1.5 V DC

Switching frequency 2000 Hz Response time 250 us

Ambient conditions

Usage category

Voltage drop

Ambient temperature -40 ... 60 °C (-40 ... 140 °F)

-40 ... 70 °C (-40 ... 158 °F) Storage temperature

Mechanical specifications

Degree of protection IP67 / IP69 / IP69K Connection M8 x 1 connector, 4-pin

Materia

Housing PC (Polycarbonate)

Optical face **PMMA** Mass approx. 10 g Laserlabel



CLASS 1 LASER PRODUCT

IEC 60825-1: 2007 certified. Complies with 21 CFR 1040.10 and 1040.11 except for deviations pursuant to Laser Notice No. 50. dated June 24, 2007

CLASS 1 LASER PRODUCT

IEC 60825-1: 2007 certified. Complies with 21 CFR 1040.10 and 1040.11 except for deviations pursuant to Laser Notice No. 50, dated June 24, 2007

Accessories

IO-Link-Master02-USB

IO-Link master, supply via USB port or separate power supply, LED indicators, M12 plug for sensor connection

RFF-MH82

Reflector with Micro-structure, rectangular 82 mm x 60 mm, mounting holes

REF-MH50

Reflector with Micro-structure, rectangular 50.9 mm x 50.9 mm, mounting holes, fixing strap

REF-MVR10

Reflector with Micro-structure, rectangular 60 mm x 19 mm, mounting holes

Reflector with Micro-structure, rectangular 32 mm x 20 mm, mounting holes

V31-GM-2M-PUR

Female cordset, M8, 4-pin, PUR cable

V31-WM-2M-PUR

Female cordset, M8, 4-pin, PUR cable

Other suitable accessories can be found at 8 www.pepperl-fuchs.com

267075-0121_eng.xml Date of issue: Release date: 2016-06-09 15:15

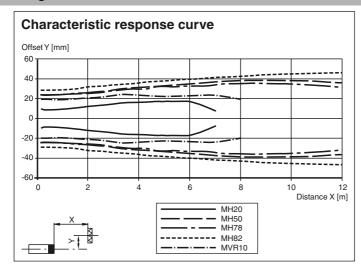
Directive conformity		
EMC Directive 2004/108/EC	EN 60947-5-2:2007+A1:2012	
Standard conformity		
Product standard	EN 60947-5-2:2007+A1:2012 IEC 60947-5-2:2007 + A1:2012	
Standards	UL 60947-5-2: 2014 IEC 61131-9:2013	

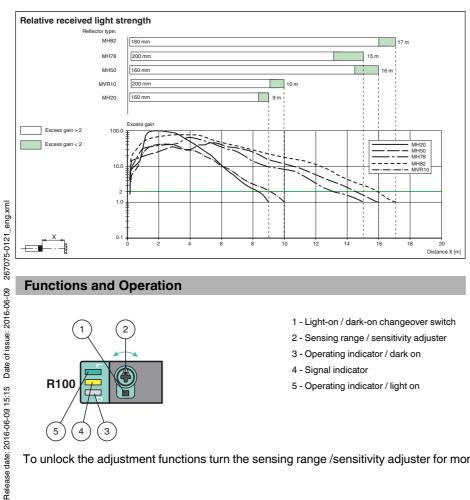
IEC 60825-1:2007 EN 60825-1:2007 EN 61131-9:2013

Approvals and certificates

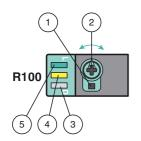
UL approval E87056, cULus Listed, class 2 power supply, type rating 1 FDA approval IEC 60825-1:2007 Complies with 21 CFR 1040.10 and 1040.11 except for deviations pursuant to Laser Notice No. 50, dated June 24, 2007

Curves/Diagrams





Functions and Operation



- 1 Light-on / dark-on changeover switch
- 2 Sensing range / sensitivity adjuster
- 3 Operating indicator / dark on
- 4 Signal indicator
- 5 Operating indicator / light on

To unlock the adjustment functions turn the sensing range /sensitivity adjuster for more than 180 degrees.

Sensing Range / Sensitivity

Turn sensing range / sensitivity adjuster clockwise to increase sensing range / sensitivity.

Turn sensing range / sensitivity adjuster counter clockwise to decrease sensing range / sensitivity.

If the end of the adjustment range is reached, the signal indicator starts flashing with 8 Hz.

Light-on / Dark-on Configuration

Press the light-on / dark-on changeover switch for more than 1 second (less than 4 seconds). The light-on / dark-on mode changes and the operating indicators are activated accordingly.

If you press the light-on / dark-on changeover switch for more than 4 seconds, the light-on /dark-on mode changes back to the original setting. On release of the light-on / dark-on changeover switch the current state is activated.

Restore Factory Settings

Press the light-on / dark-on changeover switch for more than 10 seconds (less than 30 seconds) until all LEDs turn off. On release of the light-on / dark-on changeover switch the signal indicator turns on. After 5 seconds the sensor resumes operation with factory default settings.

After 5 minutes of inactivity the sensing range / sensitivity adjustment is locked. In order to reactivate the sensing range / sensitivity adjustment, turn the sensing range /sensitivity adjuster for more than 180 degrees.

PEPPERL+FUCHS